
## **INVESTOR PRESENTATION**

DECEMBER 2023





www.barwa.com



#### DISCLAIMER


The information contained herein has been prepared by Barwa Real Estate Company Q.P.S.C.("Barwa") relying on information obtained from sources believed to be reliable but Barwa does not guarantee the accuracy or completeness of such information.

Except for statements of historical facts, information herein may contain projections or other forwardlooking statements regarding future events or future financial performance of Barwa. These forwardlooking statements are not guarantees or promises of future performance. The inclusion of such forwardlooking statements shall not be regarded as a representation by Barwa, its management or any other person that the objectives or plans of Barwa will be achieved. Actual results and future events could differ materially from those anticipated in such forward-looking statements. Any forward-looking statement speaks only as of the date on which it is made. Risks and uncertainties arise from time to-time, and it is impossible to predict these events or how they may affect Barwa or cause its actual results, performance or achievements to differ materially from any projections of future performance or results expressed or implied by such forward-looking statements. Barwa undertakes no obligation to update or revise any forward-looking statement contained herein, whether as a result of new information, future events or otherwise.

Figures are being rounded, and that rounding differences may appear throughout the presentation.

## DISCUSSION SUMMARY

- BARWA AT A GLANCE
- INVESTMENT RATIONALE
- QATAR ECONOMY
- FINANCIAL TRACK RECORD
- ANNEXURE



## BARWA AT A GLANCE

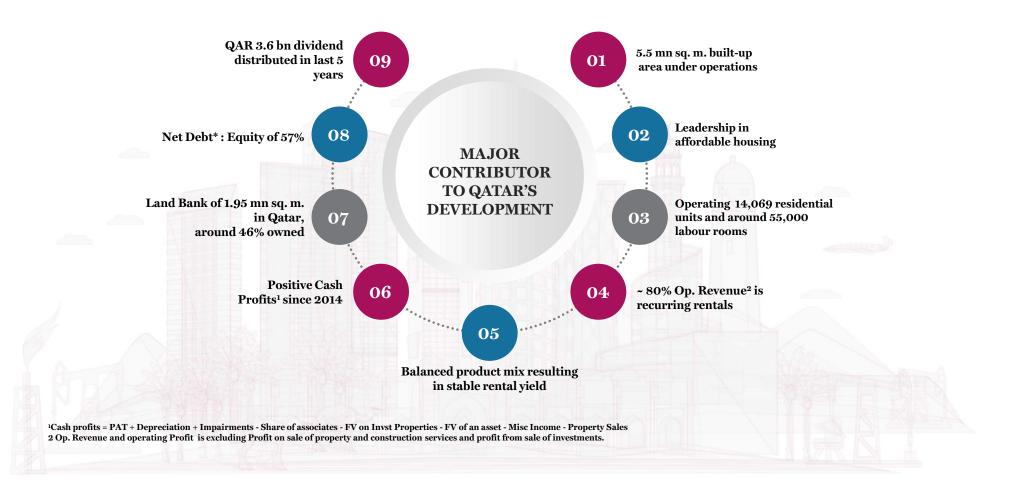
We are one of the leading real estate developers headquartered in Doha, Qatar. We develop and manage properties that reflect the changing needs of the people living, working and visiting the country.



Our expertise in developing, leasing and managing our assets, based on our understanding of the customer, drives incremental value for Barwa and our stakeholders



## MAJOR CONTRIBUTOR TO QATAR'S DEVELOPMENT






# INVESTMENT Rationale



## **INVESTING IN BARWA**



## BARWA REAL ESTATE- PORTFOLIO OVERVIEW



#### COMMERCIAL

- Around 365,000 sq. m. retail (shopping & restaurant) and commercial space
- 232 hotel keys
- 3,267 sq. m. operating property in the UK

LABOUR ACCOM. Around 55,000 labour rooms

## **BALANCED PORTFOLIO OF ASSETS**



#### CURRENT MIX

- · Residential assets with labour rooms offers predictable recurring revenue
- Mixed use property leverages both commercial and residential units effectively.
- Warehouse segment complements government thrust on industrialization

#### FORWARD MIX

- Foray into development of assets which are aligned with long-term market requirements
- Building affordable residential units
- Increasing development in freehold areas like Lusail

#### Way Forward is to continue to modulate products based on market & stakeholder demand

\*\*Rental yield is presented over the fair value of the operating portfolio of Barwa.

\*\*\*Yield= Revenue/ Total Investment Properties (Operating Assets + Properties under development + Land bank) = at FV

## INHERENT STREGNTH BUILT OVER TIME Resulted in Strong Brand Preference

#### **TIMELINESS**

- PROVEN DEVELOPER AND OPERATOR OF A RANGE OF ASSETS WITH TIMELY DELIVERY
- Barwa was able to conclude the construction of Madinat Al Mawater phase 1 & phase 2 projects and Barwa Village Extension projects two months ahead of schedule

#### **COST EFFICIENCY**

- PRIVATE SECTOR MINDSET- COST OPTIMIZATION, EFFICIENCY ARE THE KEY FOCUS AREAS
- BARWA STRIVES TO ENSURE THAT ALL PROJECTS ARE COMPLETED AT COMPETITIVE CONSTRUCTION COSTS WITHOUT COMPROMISING ON THE QUALITY.

#### QUALITY

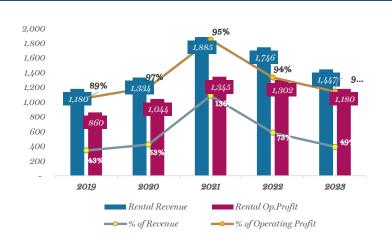
- QUALITY CONTROL IS PARAMOUNT DESPITE TIGHT COST MEASURES
- Routine quality checks at various stages of project life cycle
- BARWA ENSURES HIGH QUALITY OF PROJECTS DESPITE OUR KEENNESS IN CONTROLLING COSTS
- Barwa continues to pursue high quality of construction in the future projects

#### LOCAL EXPERTISE

- Understanding of local preferences and effectively built/enhanced private sector capabilities
- CUSTOMISED DELIVERY MODEL TO SUPPORT GOVERNMENT VISION, A PREFERRED PARTNER FOR GOVERNMENT INITIATIVES

## SIGNIFICANT RECURRING REVENUES & OPERATING PROFIT

#### **Recurring Income Provides Better Cash Flow Visibility**





OF TOTAL Revenues are from rentals

**QAR MN** 

Operating Profit\* from net rentals

\* Operating Profit is excluding Profit on sale of property and construction services and profit from sale of investments. # Built-Up Area

HEALTHY

**RENTAL INCOME** 

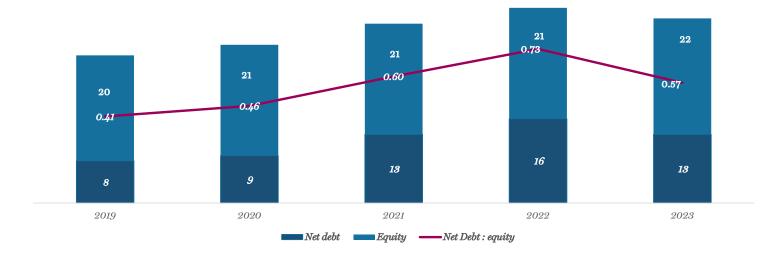


- 5.5 million sq. m. BUA<sup>\*</sup> under operation
- Rental assets spread across residential, commercial and retail verticals
- Operating margin on recurring revenue remains stable at 69% despite challenging macro scenario
- Consistent high occupancy in residential

## PRUDENT GEARING, SUFFICIENT ROOM FOR LEVERAGED GROWTH

BALANCE SHEET STRENGTH PROVIDES AN OPPORTUNITY FOR LEVERAGED GROWTH

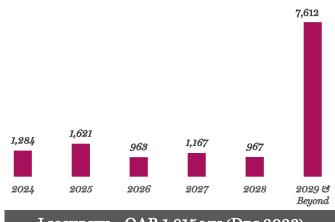
TIMELY SALE OF PROPERTIES HAVE ADEQUATELY SUPPORTED LIQUIDITY



## COMFORTABLE LIQUIDITY POSITION, FOR PRUDENT CAPITAL ALLOCATION

QAR MILLION	Dec-2023						
Debts	13,615						
Сазн	1,032						
Net Debts*	12,583						
Total Equity	21,982						
Total Assets	37,540						
Key Ratio	Dec-2023						
Net Debt* / Equity	0.57						
Net Debt* / Assets	0.34						
LIQUIDITY	1,915						

#### Debt Maturity Profile\* (QAR Mn)





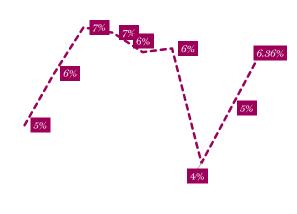
CASH EQUIVALENTS

Trading Properties

INVESTMENTS

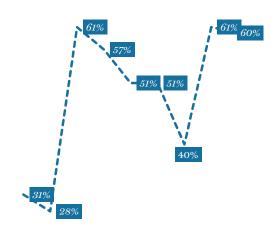
\* Barwa is currently working to refinance part of the facilities to positively manage the cashflow position.

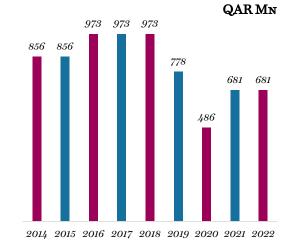
## **OPTIMISING SHAREHOLDER VALUE**



 $2014 \ \ 2015 \ \ 2016 \ \ \ 2017 \ \ \ 2018 \ \ \ 2019 \ \ \ 2020 \ \ \ 2021 \ \ \ 2022$ 

Attractive Dividend Yield





 $2014 \ \ 2015 \ \ 2016 \ \ \ 2017 \ \ \ 2018 \ \ \ 2019 \ \ \ 2020 \ \ \ 2021 \ \ \ 2022$ 

Healthy Dividend Payout Ratio QAR 7.3 Bn Cumulative

**DIVIDENDS DECLARED OVER 2014-**

22

## **ENHANCING ASSET PORTFOLIO**

#### Well established



#### **Residential & Commercial**

- In-depth understanding of the sector to gauge tangible demand & deliver assets comprising of residential units, retail & 3-4 star hotels
- Select product offering in alignment with market dynamics



#### LABOUR HOUSING LOGISTICS

- Strict implementation of LAW BANNING UNORGANISED LABOUR HOUSING, DEMAND FOR NEW BETTER QUALITY LABOUR HOMES IS IMMINENT
- Labour housing & logistics segments (warehouses) in line with the market requirements

#### ADDING DIVERSITY



#### **Education Sector**

- Govt. allocated QAR 19.2 bn in 2019 (9.3% of total budget) for education sector ; of these QAR 6.8 bn to be spent on building new schools over 5 years
- Partnership with Ashgal and MOEHE to construct eight schools around Doha on a PPP basis



#### Public Private Partnership (PPP) model

 Focus on PPP structure wherein market risk has been reduced under various sectors including residential, healthcare and leisure

## PREMIUMISATION TO DRIVE SUSTAINED GROWTH & BETTER PROFITABILITY

#### FREE HOLD ZONES EXPANSION

# 2004 (3 Zones)



District
West Bay
(Legtaifiya)
The Pearl- Qatar
Al Khor Resort
Rawdat Al
Jahaniyah
Al Qassar
Al Dafna
Onaiza
Lusail
Al Khraij
Jabal Theyleeb

#### **HOW IT BENEFITS BARWA?**

2.02 mn sq. m. Total land bank

1.95 mn sq. m. Qatar land bank

#### It creates opportunity for:

 Building more residential units like Lusail Dara A which have mid to high mid residential units built to sale (BTS) model for the developed units

Outright sale of the

In 2004, Qatar ratified Law 17 allowing expats to purchase property in Freehold areas, which gives buyer the title to land as well as structure

By March 2019, the number of free hold zones increased from 3 to 10

Till date there has been limited impact due to market conditions , The implementation of the 2-tier permanent residency system in Q3-2020 is expected to :

✓ Create more incentives for investors and owner occupiers to purchase real estate in Qatar

✓ Facilitate a more mature investment market, which will evolve over time

 $\checkmark$  Increase in the choice of product and price range available

Source: DTZ Research

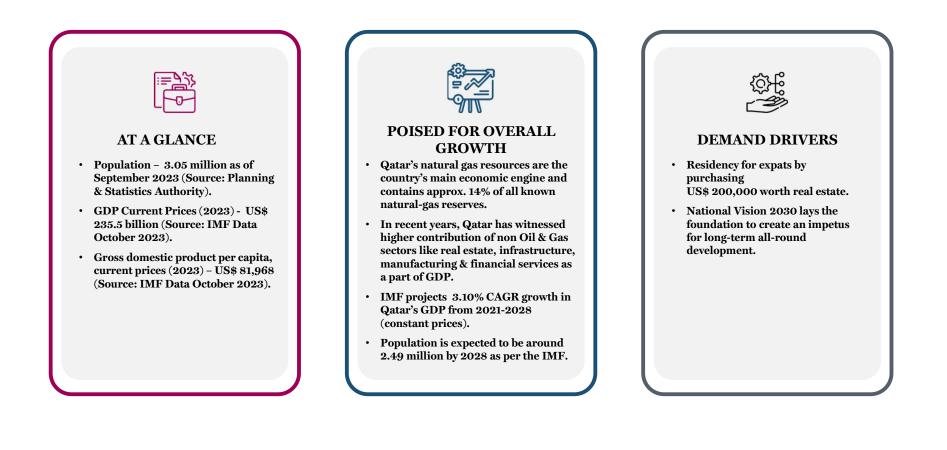


# QATAR ECONOMY



## QATAR ECONOMY – AN OVERVIEW

#### QATAR ECONOMY IS EXPECTED TO CONTINUE THE GROWTH MOMENTUM



## QATAR REAL ESTATE – AN OVERVIEW

#### **Residential Sector**

- Recent law amendment of expanding freehold ownership in residential sector and subsequent introduction of the 2-tier residency system to provide further incentive to foreign owners to have outright owner
- · Currently facing lower demand on account of rising supply in the market

#### **Retail Sector**

- · Currently witnessing a constant influx of both small and large malls in the country
- Amid competition from newly opened super regional malls, oversupply has led to reduced rentals in the sector

#### **Commercial Sector**

- · Witnessing a significant expansion of Grade A commercial office space
- Addition of new office space is expected for Qatar in the next decade, most notably in Lusail's Marina District and Energy City, West Bay, and Msheireb

#### **Healthcare Sector**

- · Major projects to improve Qatar healthcare services are underway
- Major expansion projects Hamad Medical Corporation (HMC) facilities, primary healthcare centres, emergency hospital and the establishment of new health centres over a period of five years

#### **Education Sector**

- Spending on education sector is on the Government's strategic agenda with a total outlay of QAR 19.2 billion in the budget 2019, 9.3% of the total expenditure
- Major educational projects underway in the field of engineering, medicine, law, and pharmacology of Qatar University. The fund also includes QAR 6.8 billion for launch of new schools over the next five years
- Government is considering PPP model to build schools & is floating tenders for the same

(Source: Ministry of Finance, Qatar)

### QATAR REAL ESTATE INDEX



Feb-22 Apr-22 Jun-22 Aug-22 Oct-22 Dec-22 Feb-23 Apr-23 Jun-23 Aug-23 Oct-23 Dec-23



## **DEMAND DRIVERS**

#### **QATAR NATIONAL VISION 2030**

#### **4 PILLARS OF DEVELOPMENT**

**Human Development:** Development of all its people to enable them to sustain a prosperous society

**Social Development:** Development of a just and caring society based on high moral standards, and capable of playing a significant role in global partnerships for development

**ECONOMIC DEVELOPMENT:** DEVELOPMENT OF A COMPETITIVE AND DIVERSIFIED ECONOMY CAPABLE OF MEETING THE NEEDS OF, AND SECURING A HIGH STANDARD OF LIVING FOR, ALL ITS PEOPLE BOTH FOR THE PRESENT AND FOR THE FUTURE

**Environmental Development:** Management of the environment such that there is harmony between economic growth, social development and environmental protection

## FREEHOLD PROPERTY OWNERSHIP

Expansion of the freehold and leasehold property net has been a key driver of Qatar moving from rental based to sales-based economy. This will have significant impact on the local real estate, leading to higher investments from the expatriate category. Inbound Tourism

The National Tourism Council has continued to introduce measures to boost tourism numbers following the introduction of visa-free travel for 80 countries. Government has extended the validity for Hayya Card, wherein travelers can enter the country free of any charges. Post FIFA in 2022, Qatar is investing significantly in sports related activities. Several sporting events are planned for coming years which will ensure stable occupancy for hotels and hotel apartments.



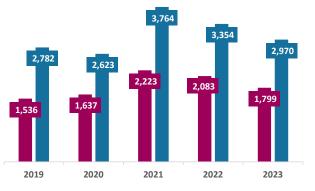
To improve transparency in the real estate sector in the country, it is expected that a Real Estate **Regulatory Authority will** be formed for releasing statement and data about real estate market. In addition, Qatar Central Bank has amended mortgage regulations applicable to all banks within the country. The revised regulations categorize loans based on factors such as the amount of the loan and the nationality of the applicant (Qatari and expatriates).



# FINANCIAL TRACK RECORD



#### FINANCIAL OVERVIEW (FOR THE YEAR ENDED 31 DEC 2023)

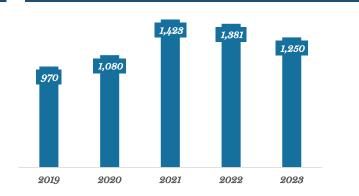


TOTAL INCOME<sup>1</sup> & OP. REVENUE<sup>2</sup>

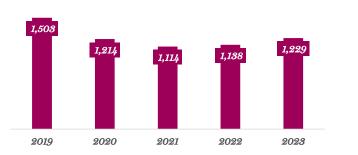




**OPERATING PROFIT<sup>3</sup>** 



PAT "Attributable to the equity holders of the parent"



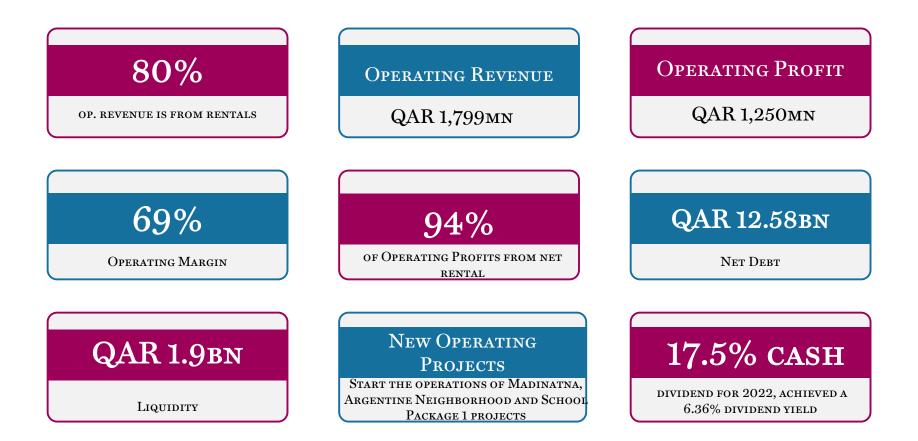
1). Total Income= Op. Revenue+Finance Lease Inc + Property Sales & construction income + FV gain/loss on Invst Properties + Profit on disposal of associates + Misc. Income

2) Operating Revenue = Rental income + Income from consultancy and other services

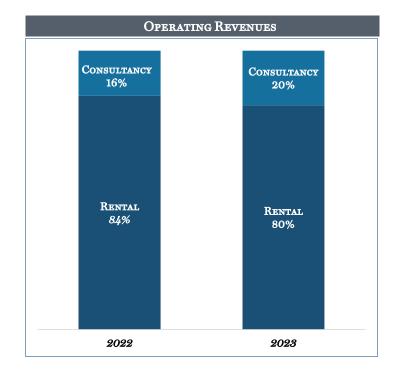
3) Operating Profit = Operating Revenue – Operating Expenses

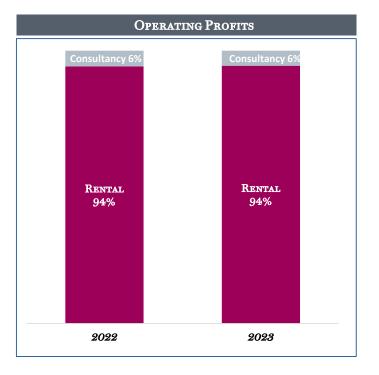
4) EBITDA=

## 2023 KEY HIGHLIGHTS

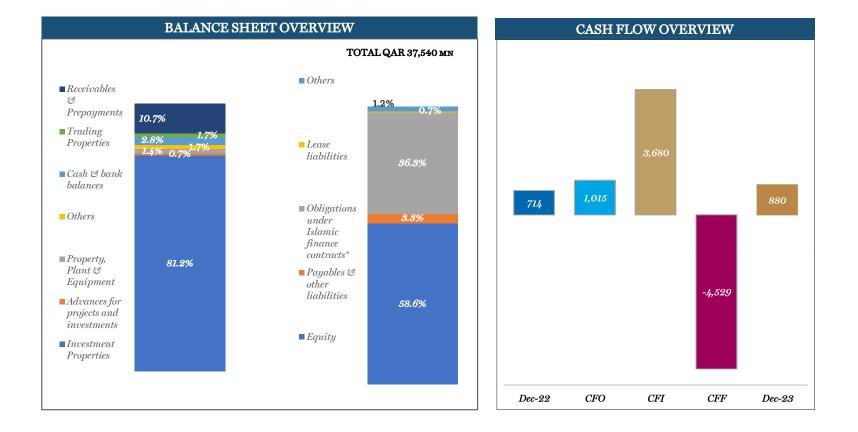


## 2023 vs 2022 Key Highlights





### BALANCE SHEET & CASH FLOW OVERVIEW As at 31 Dec 2023



## ONGOING PROJECTS UNDER CONSTRUCTION

<b>PROJECT NAME</b>	TIMI		2019			2020			2021				2022				2023				2024					
	Start	Finish	Q1	Q2	Q3	Q4	Q1	Q2	Q3	Q4	Q1	Q2	Q3	Q4	Q1	Q2	Q3	Q4	Q1	Q2	Q3	Q4	Q1	Q2	Q3	Q4
1. Madinat Al Mawater Phase 3	Aug-19	Nov-24			_																					-





## **UPCOMING PROJECT OPPORTUNITIES**

Barwa Real Estate Group is conducting feasibility studies and design enhancements for several land banks in order to ensure their best use and derive attractive returns, including:

- Barwa Al Doha
- Al Khor Community
- Energy City
- Dara B-F
- Al Kharaej Land

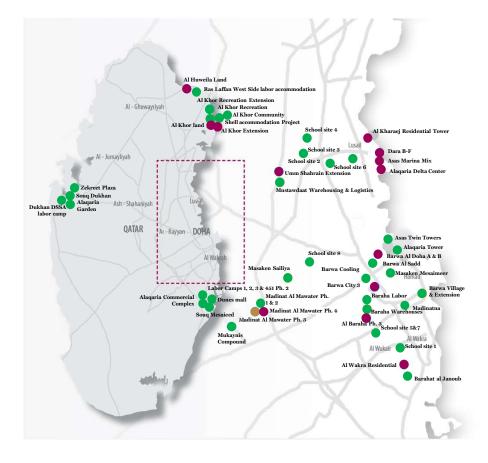




## ANNEXURE



## **GEOGRAPHICAL DISTRIBUTION OF PROJECTS**



#### • In-Progress

• Madinat Al Mawater Phase 3

#### • LAND BANK

- Al Wakra Residential
- Barwa Al Doha-A & B
- Dara B-F
- Umm Shahrain Extension
- Barwa City 3
- Barwa Al Baraha Ph 3
- Asas Marina Mix
- Al Kharaej Residential Tower
- Alaqaria Delta Center
- Al Khor land
- Al Khor Extension
- Al Huwaila land
- Madinat Al Mawater Phase 4

#### • **OPERATIONAL**

## **RESIDENTIAL PORTFOLIO**

Name of Project	Residential (Units)	Nature of Project
Al Khor Community	3,171	Residential
Labor Camp 3*	982	Labor accommodation
Ras Laffan Accommodation-West Side*	688	Labor accommodation
Labor Camp 2*	662	Labor accommodation
Porta cabins 451 Phase 2*	493	Labor accommodation
Labor Camp 1*	329	Labor accommodation
Asas Towers	320	Residential
Dukhan DSSA Labor Camp*	250	Labor accommodation
Alaqaria Garden - Dukhan	48	Residential
Madinatna	6,780	Residential
Argentine Neighborhood*	16,848	Labor accommodation

\* Labour Rooms

## MIXED USE PORTFOLIO (1/2)

Name of Project	Nature of Project	Residential/Labour (Units)	Retail ('000 sq. m.)	Office ('000 sq. m.)	Hotel (Keys)	Warehouse ('000 sq. m.)		
Baraha Warehouses and Workshop	Industrial	-	-	-	-	184.8		
Barwa Al Sadd	Mix Use	261	4.2	41.8	232	-		
Barwa Village	Mix Use	457	106.2	-	-	-		
Masaken Meaismeer	Mix Use	992	2.0	-	-	-		
Masaken Al Sailiya	Mix Use	992	2.2	-	-	-		
Barwa Al Baraha*	Mix Use	8,576	3.3	-	-	-		
Al Khor Shell	Mix Use	350	1.4	-	-	-		
Madinat Al Mawater (Phase 1)	Mix Use	176	17.4	-	-	0.8		
Madinat Al Mawater (Phase 2)	Mix Use	176	18.7	-	-	0.8		
Madinat Al Mawater (Phase 3 Part 1)	Mix Use	-	34.9	-	-	-		
Manateq Um Shahrain Warehouses*	Mix Use	72	1.7	0.5	-	259.5		

\* Labour Rooms

## MIXED USE PORTFOLIO (2/2)

Name of Project	Nature of Project	Residential (Units)	Retail ('000 sq. m.)	Office ('000 sq. m.)
Barwa Village Expansion	Mix Use	177	10.7	-
(Mukaynis Compound) * Salwa Affordable Housing Development	Mix Use	25,360	13.3	5.4
Souq Mesaieed	Mix Use	138	12.3	7.1
Old Salata Building	Mix Use	-	0.9	11.6
Dukhan Commercial Complex	Mix Use	31	1.7	0.2
Souq Dukhan	Mix Use	-	3.7	1.0
Mesaeed Commercial Center	Mix Use	-	7.7	1.4
Al Khor Recreation	Retail	-	1.4	-
ASAS : Commercial Units	Retail	-	1,1	-
Alaqaria Commercial Complex	Retail	-	1.3	-
Al Khor Recreation Extension*	Mix Use	816	7.9	-

\* Labour Rooms

## INTERNATIONAL PORTFOLIO


Name of Project	Nature of Project	Office ('000 sq. m.)
Cavendish	Office	1.0
North Row	Office	2.2



## PROJECT STATUS (PHASE 3 - PART 1 – TEYSEER SERVICE CENTER)



## PROJECT STATUS (PHASE 3 - PART 2 – OTHER FACILITIES)



## DOMESTIC LAND BANK

Owned	Area ('000 sq. m.)
Baraha 3	523
Dara B-F	130
Al Khor Zone 7	54
Barwa Al Doha	48
Alaqaria Delta Center	38
Lehwaila Beach Club	28
Asas Marina Tower	28
Alaqaria South Gate	28
Shell Extension	15
Al-Kharaej Residential Tower	4

Leased	Area ('000 sq. m.)
Barwa City Phase 3	330
Mawater Phase 4	266
Al-Khor Zone	405
Umm Shahrain Extension	59

## INTERNATIONAL LAND BANK

Land*	Area ('000 sq. m.)	Country
Bahrain Bay	12.5	Bahrain
Cyprus Land	54.7	Cyprus
Fez *	3.1	Могоссо
Total	70.3	

\*Includes pre-existing structures

•	•		٠	•	•	٠	٠	•	٠	٠		•	•	•	•	•	•	•		•	•	•	•
•	۰	•	۰	•	•		٠	•	۰		•	۰		•	•			•	۰		•	۰	
•		٠			٠			٠			٠		۰	٠			٠	•	٠			٠	



## INVESTOR RELATION TEAM

- **\\$ +974 44088785**
- ☑ Barwa.Investor@barwa.com.qa

#### 💮 www.barwa.com

